

## CONFLUO PREMIUM LINE



## CONFLUO PREMIUM LINE

Peštan Confluo Premium LINE drain made of polypropylene with ABS grid holder, with no side inlets and one horizontal DN 50mm outlet, minimum installation height of 52mm and flow rate of 48 l/min. Base of the drain without socket with water sealing height of 25mm, with height adjustable reducer for linear drain, feet for height and inclination adjustment and with hair stopper. Stainless steel grid with the possibility of installing ceramic tiles, marble or glas in it. Stainless steel mask and grid class K3.

IMPORTANT TECHNICAL INFORMATION				
Minimum installation height	52mm			
Lenghts (sizes represent lenght of grid)	300mm, 450mm, 550mm, 650mm, 750mm, 850mm			
Width holder of grid/mask/grid	120mm/94mm/55mm			
Flow rate (by EN 1253)	48 l/min			
Outlet	Ø 50mm			
Water seal height	25mm			
Maximum ceramic thickness between holder of grid and grid (numbers describe constructional height, without glue for ceramics)	12mm/14mm			
Grid load class (by EN 1253)	K3 - withstands 300 kg pressure			
Grid material	Stainless steal AISI 304 (optional AISI 316)			
Body material	ABS (holder of grid)/PP (reducer, base)			

## MAIN ADVANTAGES:

- Low installation height 52mm
- High flow rate 48 I/min
- Modular and Flexible 2 in 1 system
- Easy installation & maintenance
- 360° rotatable self-cleaning S base
- Elegant glass grid with chamfered edges









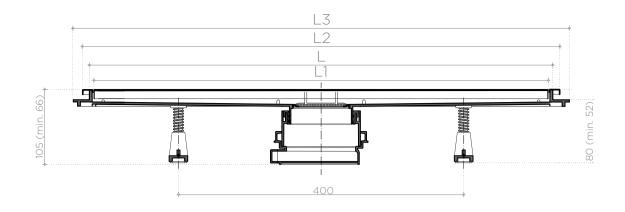


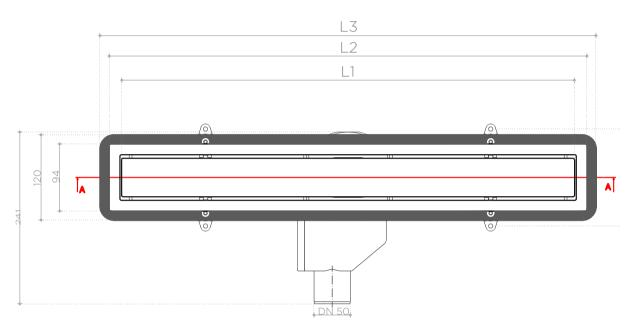












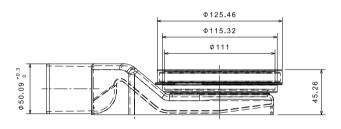
NOTE: Drains in length of 300, 450, 550 and 650 come in package with two sets of legs for adjusting of height. Drains in length 750 and 850 come in package with four sets of legs for adjusting of height.

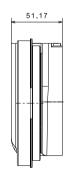
L mm	300	450	550	650	750	850
L1 mm	298	438	538	638	738	838
L2 mm	320	470	570	670	770	870
L3 mm	346	496	596	696	796	896

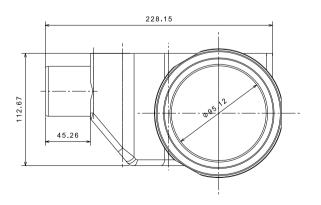


Code	Name	Weight	Box dimensions
13100001	CONFLUO "PREMIUM LINE 300"	1,044 kg	680mm x 170mm x 130mm
13100002	CONFLUO "PREMIUM LINE 450"	1,3 kg	680mm x 170mm x 130mm
13100003	CONFLUO "PREMIUM LINE 550"	1,49 kg	680mm x 170mm x 130mm
13100004	CONFLUO "PREMIUM LINE 650"	1,655 kg	960mm x 170mm x 130mm
13100005	CONFLUO "PREMIUM LINE 750"	1,935 kg	960mm x 170mm x 130mm
13100006	CONFLUO "PREMIUM LINE 850"	2,115 kg	960mm x 170mm x 130mm

13000297	CONFLUO "PREMIUM LINE 300" +	1,044 kg	680mm x 170mm x 130mm
13000298	CONFLUO "PREMIUM LINE 450" +	1,3 kg	680mm x 170mm x 130mm
13000299	CONFLUO "PREMIUM LINE 550" +	1,49 kg	680mm x 170mm x 130mm
13000300	CONFLUO "PREMIUM LINE 650" +	1,655 kg	960mm x 170mm x 130mm
13000301	CONFLUO "PREMIUM LINE 750" +	1,935 kg	960mm x 170mm x 130mm
13000302	CONFLUO "PREMIUM LINE 850" +	2,115 kg	960mm x 170mm x 130mm







Ultra low S base

